Readers

Dear customers, your use of the broadcasting company speaker series. We would like to extend my heartfelt thanks to all of the Company manufactured products have been tested before, the commitment to keep its quality. Loud speakers broadcast Pan-for hotels, commercial buildings, supermarkets, schools, leisure and entertainment venues, is your ideal choice. For your installation, commissioning and use of this product, the installation please read this note.

Safety Tips

- Please be sure to use the former reading detailed notes.
- Really pay attention to this manual and a safety with the important warning.
- Recommend that you keep this manual for future reference.

Common warning signs and security

The manual shown warning signs and security is to prevent the improper operation due to personal injury arising from the loss of property, please read before using this product must understand that this manual security symbols and Warning to indicate fully aware of potential risks.



Such as the inappropriate use of staff will cause Warning injury, death and property damage.

When installed loudspeakers

- Definitely will not be allowed to speakers and any exposure in the rain-wet or water, may be inconsistent with .or fire.
- Restricted by the provisions of the speakers on the voltage, such as the use of high voltage may cause electric shock or fire disaster. Is no pruning, distorted, or replacement of damaged wires.
- Avoid instability in the installation or set up speakers, such as shaking the table or flat surface, the speaker can avoid falling caused personal injury or property damage.
- Speakers will be installed in support of the speaker or the weight of a solid shelf. Speaker swap can be avoided caused personal injury or property damage.
- Wet hands must not be admitted into or plugs, may lead to electric shocks.
- The allocation of plugs, make sure that pull plugs, rather than pull wires. The use of a damaged power line of machinery may cause fire or electric
- Mobile speaker, you plug the prior allocated. If the speaker and plugs may be moving together will cause fire or electric shock. For plugs, identified as pluas for arip.
- Will not be allowed to speakers on the vent cover. May cause internal heating caused by the fire.
- Avoid speakers installed in the humidity or dust, direct contact with the sun, from the near-electric or smoke or steam, may cause fire or electric shock.

DV audin

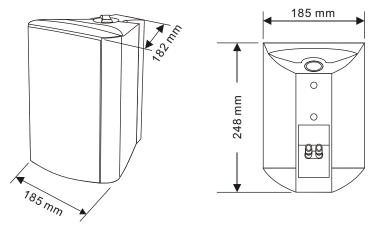
Wall Mount Speaker





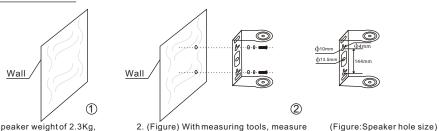
PB-5.2T **PB-5.2TW OWNER'S MANUAL**

Dimension

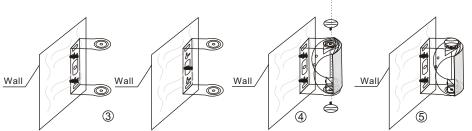


PB-5.2T PB-5.2TW

Installation



- Speaker weight of 2.3Kg, must be chosen by our body strong and avoid unstable speakers falling orinjuries.
- 2. (Figure) With measuring tools, measure parts speaker hole and the hole size and in line with the screw hole will be fixed fortunately, speakerwall accessories.
- the distance between places, and selected




- 3. Wall speakerinstallation method to choose any of the two.
- 4. The horngently into the accessories have been installed on the walls, the speakers up and down with two holes the other two parts align with the nut. selected in line with the horn screw hole bit, fixed.
- 5. The completion of speakers in the walls of the entire installation process.

Specifications

Model	PB-5.2T	PB-5.2TW
Power Taps@100V	30W	
Power Taps@70V	15W	
Impedance	Black:Com,Red:330 Ω	
SPL(1W/1M)	$91 extsf{dB} \pm 3 extsf{dB}$	
Freq Response	130-18KHz	
Dimensions	248×185×182 mm	
Weight	2.3Kg	

Label Stickers



PB-5.2T **PB-5.2TW**